

DISTINCT RESULTS

E. HISTOLYTICA QUIK CHEKTM

Provide quick, straightforward results for better patient care

- Specifically detect *E. histolytica* without cross-reacting with non-pathogenic *E. dispar*
- Avoid inappropriate therapy and unnecessary antibiotic treatment
- Report results in minutes, not days



Product Order Information				
Product Name	Cat. No.	Sample Type	Time to Result	Format
E. HISTOLYTICA QUIK CHEK™	T30409	Fresh and frozen fecal sample (unpreserved) Cary Blair, C&S	< 30 minutes	Rapid EIA

E. HISTOLYTICA QUIK CHEK™

Assay Protocol

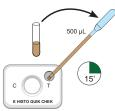
1

Add to a test tube:

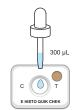
- 500 μL Diluent
- 1 drop Conjugate
- 25 µL (1st graduation) of specimen
- Mix thoroughly



Transfer 500 µL (highest graduation) from tube to small Sample Well. Keep the cassette at room temperature and wait 15 minutes.



Add 300 µL Wash Buffer to large Reaction Window. Allow to completely absorb.



Add 2 drops Substrate to large Reaction Window. Keep the cassette at room temperature and wait 10 minutes. Read results.



Easy-to-read Results

- Results in 30 minutes without instrumentation
- Uses the popular TECHLAB® QUIK CHEK™ format
- Simple and clear interpretation of results







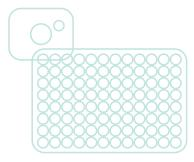
Negative Result

E. HISTOLYTICA QUIK CHEK Package Insert Haque, R. et al. 2003. Current Concepts Amebiasis. N Engl J Med. 348:1565-73.

Distributed by



T: 02 8212 4074 F: 02 9423 6992 info@keydiagnostics.com.au www.keydiagnostics.com.au PO Box 1038, Gymea, NSW, 2227



Developed and manufactured by



PROVEN DIAGNOSTIC PERFORMANCE

www.techlab.com

TECHLAB, Inc. is a leading developer and manufacturer of infectious disease diagnostics products worldwide. Since 1989, the company has offered a quality portfolio of diagnostic tests which now includes assays for *C. difficile*, *Campylobacter*, Shiga toxin producing *E. coli*, *H. pylori*, protozoan parasites, and biomarkers of intestinal inflammation.